OCP8122A



General Description

The OCP8122A is dual channel LED driver controller IC which loads the boost DC-DC controller and the constant current control of LED driver designed to build LED backlight for 3D LCD display mode large-size LCD TV application.

The OCP8122A provides two independently controlled LED drivers to achieve optimum efficiency. The drive outputs are phase-shifted by 180 degree to minimize current ripple in high power applications. The OCP8122A provides independent PWM dimming function for each channel and common analog dimming control for both channels. It provides system design flexibility for LCD-TV with local dimming or 3D display mode.

The OCP8122A can be configured for Master-Slave operation to support multi-channel applications. Synchronization is achieved by a proprietary single-wire interface which minimizes system components.

The OCP8122A provides the over-voltage protection (OVP), Power MOSFET over-current protection (OCP), Output to ground short-circuit protection, output over load protection, Soft-Start (SS), under-voltage lock-out (UVLO), limited current condition (LCC) protection, thermal shutdown protection (TSD). A soft-start feature is provided to minimize in-rush current during start-up.

The OCP8122A is available in SSOP-24L and SOP-24L package, and it is RoHS compliant and 100% lead Pb-free. Operating temperature range of the OCP8122A is from -40°C to 85°C.

Features

- Wide Supply Voltage Range: 8.0V ~ 25V
- Dual Channel DC-DC Controller
- Drives One String of High Power LEDs per Channel
- Number of LEDs in series limited by external MOSFETs rating
- 180 degree phase shift drive output between the two channel
- Independent PWM dimming control for each channel
- Common Analog Dimming for two channel
- Constant Operation Frequency
- Operation Frequency Synchronization
- External Power MOSFET Over-Current Protection
- External enable control
- Integrated high frequency oscillator
- Over-voltage protection
- Output to Return Short-circuit Protection
- Output to Ground Short-circuit Protection
- Output Over-Load Protection
- Limited Current Condition Protection
- Low in-rush current soft-start function
- Under-voltage lock-out
- Thermal shutdown
- Fault Status Output
- Low Standby current
- T_A= -40 ~ 85 °C
- Available in SSOP-24L and SOP-24L Package

Applications

- LCD White LED Backlighting
- LCD TVs
- Automotive and Infotainment Displays
- 3D Mode Display LCD Panel

源于灿瑞 磁传天下



Pin Configuration

SSOP-24L/SOP-24L (Top View)



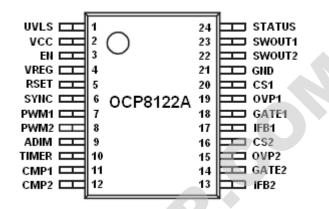


Figure 1, Pin Assignments of OCP8122A

Pin	Pin No.					
Name SSOP24L /SOP24L		I/O	Pin Function			
UVLS	1	I	Power Supply Under-Voltage Lock-out Detection pin			
VCC	2	Р	Input Power for controller and internal MOSFET driver			
EN	3	I	ON/OFF control for the controller			
VREG	4	I/O	Internal Regulation Output Voltage pin			
RSET	5	I/O	Resistor to set operation frequency and master/slave mode			
SYNC	6	I/O	Operation Frequency Synchronization Signal input / output			
PWM1	7	I	PWM dimming control for channel 1			
PWM2	8	I	PWM dimming control for channel 2			
ADIM	9	I	Analog dimming control for the controller			
TIMER	10	I/O	Capacitor Setting shutdown delay time			
CMP1	11	I/O	Connect resistor and capacitor to set soft start and compensation for channel 1			
CMP2	12	1/0	Connect resistor and capacitor to set soft start and compensation for channel 2			
IFB2	13		Channel 2 LED Current Sense Input			
GATE2	14	0	Channel 2 MOSFET driver control			
OVP2	15		Channel 2 Output over-voltage protection sense			
CS2	16	I	Channel 2 Power MOSFET Switching Current Sense			
IFB1	17		Channel 1 LED Current Sense Input			
GATE1	18	0	Channel 1 MOSFET driver control			
OVP1	19		Channel 1 Output over-voltage protection sense			
CS1	20	I	Channel 1 Power MOSFET Switching Current Sense			
GND	21	Р	Ground			
SWOUT2	22	0	Channel 2 Boost Power MOSFET Drive Output			
SWOUT1	23	0	Channel 1 Boost Power MOSFET Drive Output			
STATUS	24	0	Fault Operation Status Output (Open Drain Output)			



Typical Application Circuit

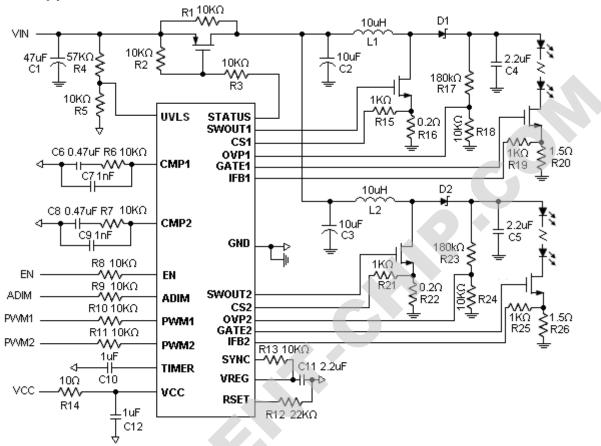
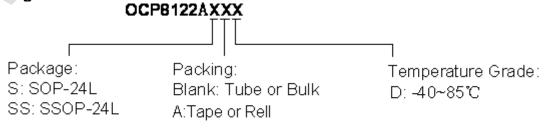


Figure 2, Typical Application Circuit of OCP8122A

Part Number	Package Type	Package Qty	Temperature	Eco Plan	Lead
OCP8122SAD	SOP-24L	13-in reel 1000pcs/reel	-40∼85℃	Green	Cu
OCP8122SD	SOP-24L	Tube 30pcs/tube	-40∼85℃	Green	Cu
OCP8122SSAD	SSOP-24L	13-in reel 2500pcs/reel	-40∼85℃	Green	Cu
OCP8122SSD	SSOP-24L	Tube 58pcs/tube	-40∼85℃	Green	Cu

Ordering Information



Page3 - 3

注: 想进一步了解产品咨询,请直接点击<u>申请样品</u>。我们会第一时间联系您!谢谢!